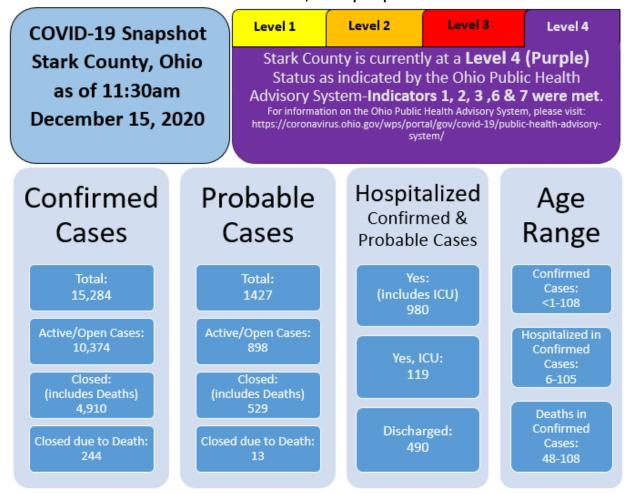
A joint collaboration between Stark County Public Health Agencies:

Alliance City Health Department Massillon City Health Department Canton City Public Health

Stark County Health Department

Stark County, Ohio December 15, 2020 Epi Report



All data contained is preliminary and is subject to change as more information is reported to Ohio Department of Health (ODH). Data presented in this document is based on data as of 12.15.2020 11:30 am (for Stark County data) and/or 2:00pm (for Ohio data). Cases from previous days are likely to change as more information is entered. Caution should be exercised as data is subject to change. Numbers may differ from ODH depending on time data was accessed.

For questions regarding this report, please contact: Amanda Archer, MPH <u>aarcher@cantonhealth.org</u> Jessica Boley, RD, LD <u>jboley@cantonhealth.org</u> Chelsea Sadinski, MPH <u>SadinskiC@starkhealth.org</u>







 \neg

Page.

A joint collaboration between Stark County Public Health Agencies Final 12.15.2020

Stark County Epi Situational Report - COVID-19 Table 1 as of: 12/15/2020 2:00PM

Next report scheduled: 12/18/2020

Cases Reported to Stark LHDs		
Data as of 12.15.2020 12:00		
Positive/Confirmed	15,284	
Hospitalized	965	6.31%
ICU Admissions	115	0.75%
Deaths in Confirmed		
Cases	244	1.60%
Probable Cases	1427	
Deaths in Probable		
Cases	13	

Cases Reported to ODH			
Data as of 12.15.2020 14:00			
Positive/Confirmed	529,508		
Hospitalized*	32,878	6.21%	
ICU Admissions*	5,283	1.00%	
Deaths in			
Confirmed Cases	7,054	1.33%	
Probable Cases	49,849		
Deaths in Probable			
Cases	600		
*Hospitalized & ICU includes confirmed & probable			

Descriptive Statistics for Stark County Confirmed Cases

Gender				
	Confirme	Deaths		
Male	6,566 43.0%		126	
Female	8,416	55.1%	118	
Unknown	302	2.0%	0	
Total	15,284		244	

Ethnicity			
	Hispanic	Non-Hisp	Unknown*
Count	240	7,188	7,856
%	2%	47%	51%

Race						
			Asian/Pacific	American		
	White	Black	Islander	Indian/Alaskan	Other	Unknown*
Count	7,806	1,016	60	18	410	5,974
%	51.1%	6.6%	0.4%	0.1%	2.7%	39.1%

*Unknown counts includes refused to answer responses


Illness Information for Stark County Confirmed Cases-Cumulative Counts

Hospitalized		
Yes	965	6.3%
No	14,174	92.7%
Unknown	145	0.9%

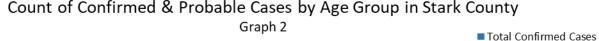
If hospitalized, in ICU?		
Yes	115	12%
No	850	88%

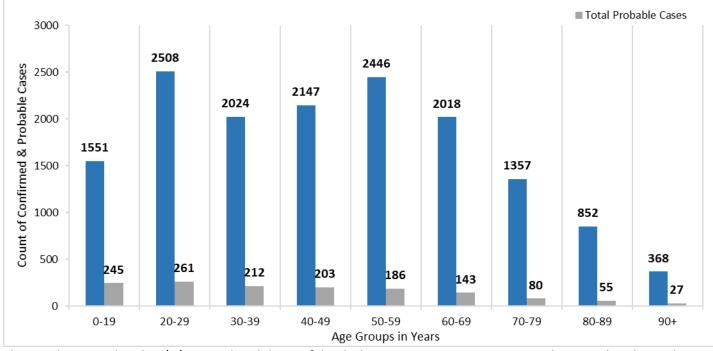
Discharged from Hospital				
ICU	81			
Other	Other 402			
Some cases may be discharged due to death.				

A joint collaboration between Stark County Public Health Agencies Final 12.15.2020



Graph 1 shows the incidence of signs and symptoms reported in documented symptomatic confirmed cases. Cases that have no symptoms documented or are documented asymptomatic are not included. We have combined fever (documented > 100.4) &subjective fever. This is due to recognizing that everyone does not own a thermometer and therefore cannot give an actual temperature to flag the indicator. We are hoping these changes will provide a clearer picture regarding symptoms present.

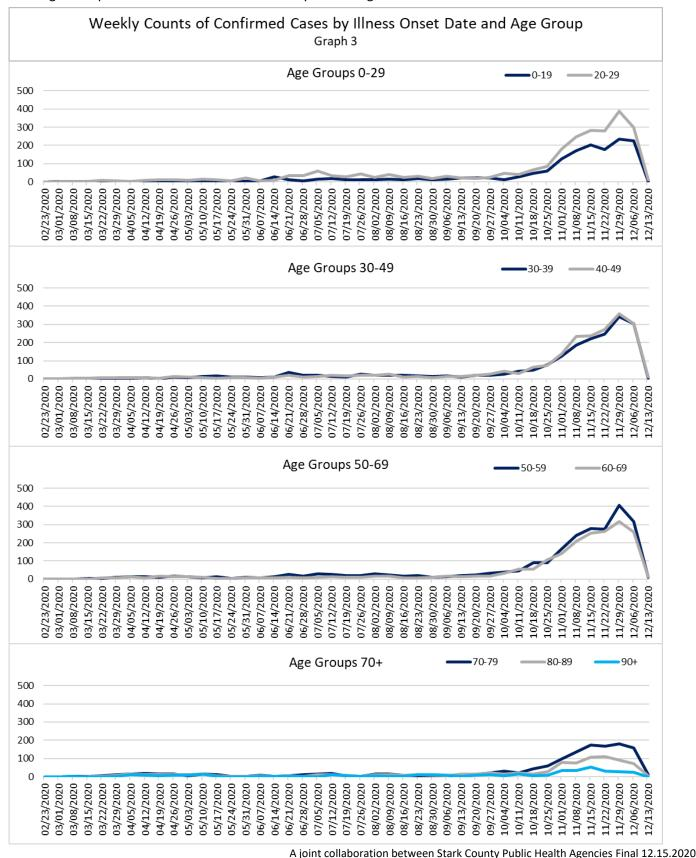




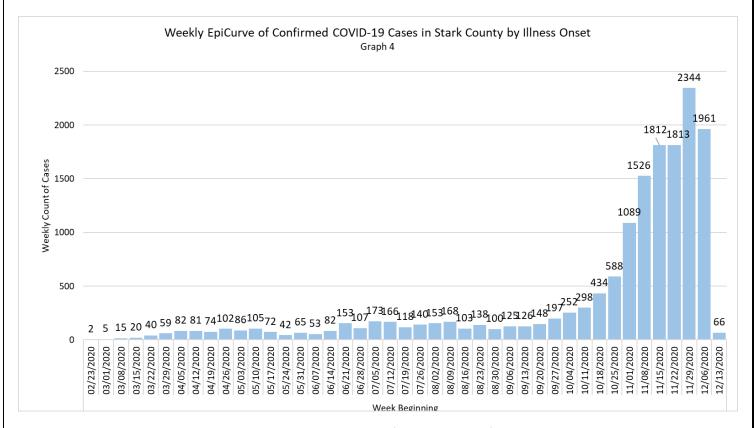
This graph was updated 12/1/2020. A breakdown of deaths by age is now on page 6 as Graph 7. Graph 2 shows the cumulative number of laboratory-confirmed and probable cases by age group. There are 15 probable cases and 12 confirmed cases in which date of birth is currently unknown and not shown in graph above.

Page 3

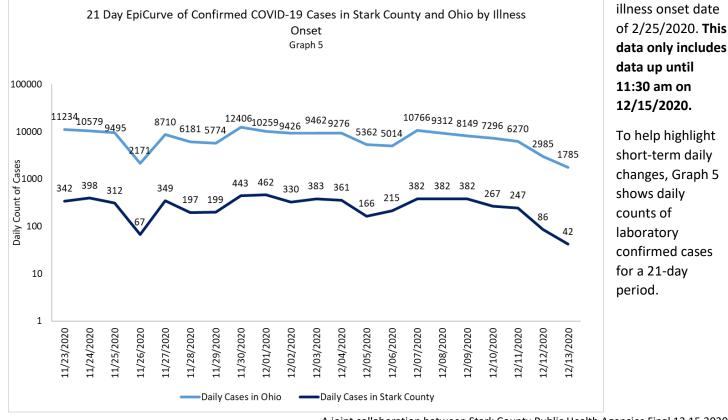
Graph 3 shows a breakdown of confirmed cases by week by age groups. There are 12 confirmed cases in which date of birth is currently unknown and not shown in graph below. As with all data contained in this report, caution is advised when looking at the past 2-3 weeks of data due to delays in testing results.



 $P_{age}4$

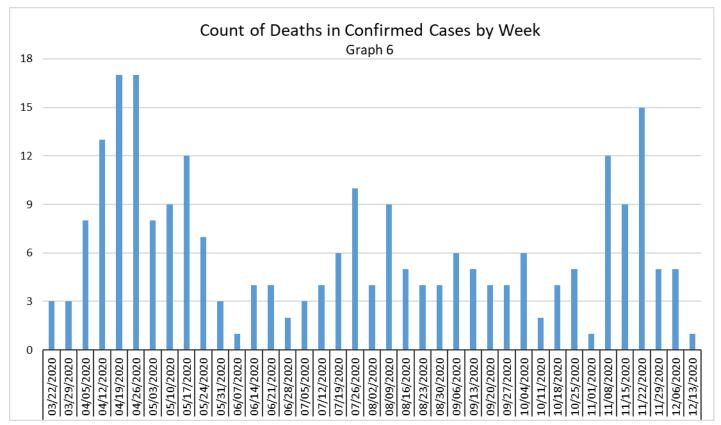


Graph 4 shows the EpiCurve which displays the total number of laboratory-confirmed cases per week, based on the illness onset date for Stark County. If the illness onset date is not available, the earliest known date is utilized, which could be the date the specimen was collected, the date of the test results or the date reported to the local health department. Counts will change as additional information is collected. Stark County's first confirmed case reported an

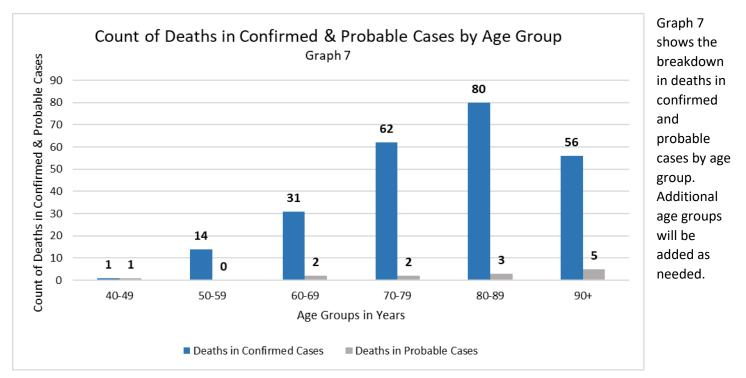


A joint collaboration between Stark County Public Health Agencies Final 12.15.2020

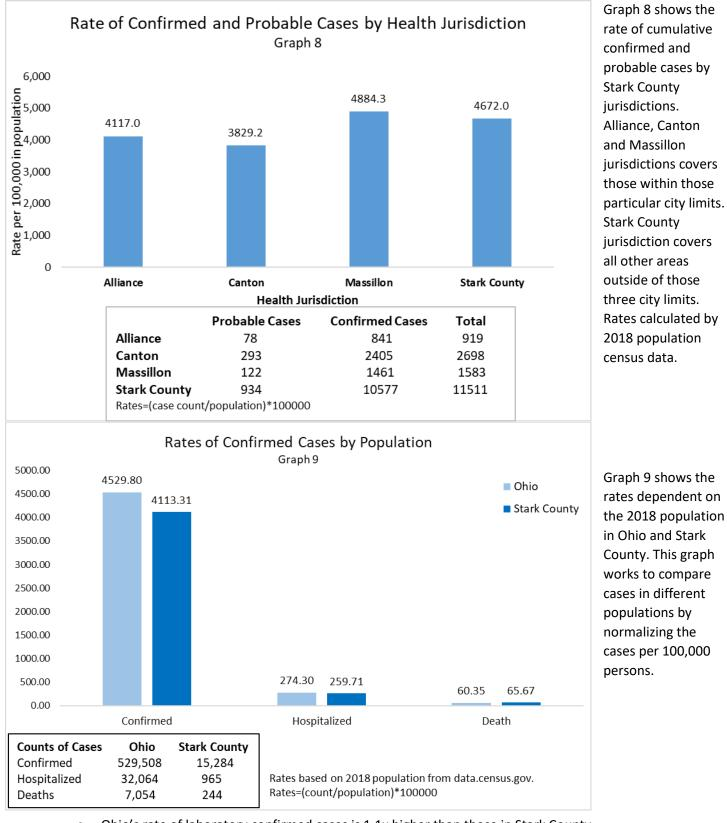
Page



Graph 6 is a breakdown of death counts in laboratory-confirmed cases by week in which the death occurred. Includes only deaths reported to the local health department as of 11:30 am on 12/15/2020. This isn't an automated process which is why it may be a week or longer for a death to be documented.



 ${}^{\sf Page}6$



- Ohio's rate of laboratory confirmed cases is 1.1x higher than those in Stark County.
- Ohio's rate of laboratory confirmed cases who require hospitalization is 1.1x higher than Stark County's rate.
- Stark County's rate of death due to COVID-19 complications is 1.1x higher than Ohio's rate.

A joint collaboration between Stark County Public Health Agencies Final 12.15.2020

Page

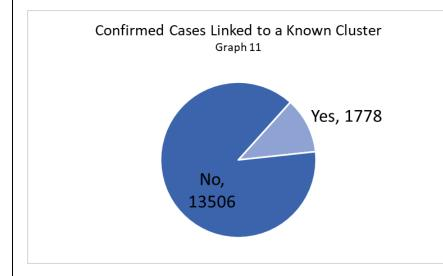


Graph 10 is the count of confirmed cases closed or closed due to death. Stark County has a total of 4910 cases closed of which 244 are due to death.

Cases can be closed for the following reasons:

- The person passed away. Can be either COVID-related or not COVID-related.
 - Symptoms have resolved in that case.

• The person is no longer being followed by the local health department.



A cluster is defined as 2 or more cases with a common time and place of exposure. In Stark County, commonly these are work place, congregate living or family event/party settings. Additionally, cases that were exposed to original case members of the cluster and they subsequently became ill are also then linked to the original cluster.

We have removed the graph associated with health care workers and long-term care facilities. For more information on long-term care facilities including breakdown by facility and by resident/staff, please visit: https://coronavirus.ohio.gov/wps/portal/gov/covid-19/dashboards/long-term-care-facilities/cases https://coronavirus.ohio.gov/wps/portal/gov/covid-19/dashboards/long-term-care-facilities/cases https://coronavirus.ohio.gov/wps/portal/gov/covid-19/dashboards/long-term-care-facilities/cases

Background from www.cdc.gov: Coronavirus disease 2019 (COVID-19) is a respiratory illness that can spread from person to person. The virus that causes COVID-19 is a novel coronavirus that was first identified during an investigation into an outbreak in Wuhan, China.

Confirmed

• Meets confirmatory laboratory evidence. NOTE: Asymptomatic infections are reportable as confirmed cases.

Probable

• Meets presumptive laboratory evidence AND was reported on or after November 1, 2020; OR

o For reports received prior to November 1, 2020: meets presumptive laboratory evidence AND either clinical criteria OR epidemiologic linkage; OR

• Meets clinical criteria AND epidemiologic linkage with no confirmatory laboratory testing performed for SARS-CoV-2; OR

• Meets vital records criteria with no confirmatory laboratory evidence for SARS-CoV-2.

Counts and rates are based on date of illness onset. If onset date is unknown, the earliest known date is utilized. Any rates based on counts less than 10 are considered unreliable and caution should be exercised when interpreting. Due to testing restrictions, data may be skewed. Report compiled by Canton City Public Health.

Data is sourced from: coronavirus.ohio.gov, ODH data warehouse, and census.gov. "These data were provided by the Ohio Department of Health. The Department specifically disclaims responsibility for any analyses, interpretations or conclusions."

For information regarding test priorities, please visit: <u>https://coronavirus.ohio.gov/static/docs/COVID-19-Testing-Guidance.pdf</u>

For information regarding testing sites, please visit: <u>https://coronavirus.ohio.gov/wps/portal/gov/covid-19/testing-ch-centers/</u>

For information on Restart Stark, including guidance and resources for Stark County, please visit: <u>https://coronavirus-response-stark-county-resources-starkcountyohio.hub.arcgis.com/</u>

For information on the Ohio Public Health Advisory System, please visit: https://coronavirus.ohio.gov/wps/portal/gov/covid-19/public-health-advisory-system/

For information on testing Statewide, please visit: <u>https://coronavirus.ohio.gov/wps/portal/gov/covid-</u>19/dashboards/key-metrics/testing